

A little bit about myself



- I was born and raised in Brownsville.
- I enjoy teaching and learning new things every day.
- I have taught for 18 years.
- My favorite hobbies are scrapbooking, sketching, making jewelry, and designing t-shirts.
- Favorites: all shades of the color purple & teal, giraffes, angels, butterflies, and dolphins.
- Most importantly, I love to see my students' eyes light up when they understand a new concept.







S


0

R

Ε S












Nath, Science, & Social Studies




























First Day of School is Tuesday, August 25th. We will meet promptly at 8:05 AM.



	Period	Time	Subject	
	1	8:05 - 8:50 45 min	READING / ELA 45 min Synchronous	2020
	2	9:00 - 9:45 45 min	READING / ELA 45 min Asynchronous	2020-2021
	3	9:55 - 10:40 45 min	MATH 45 min Synchronous	
	4	10:50 - 11:35 45 min	PE (Tues, Wed, Fri) ART (Mon) / MUSIC (Thurs)	
	11:	11:35 - 12:30 55 min	30 min Sync / 15 Async STUDENT LUNCH	
	55	12:30 - 1:15 45 min	SCIENCE 45 min Synchronous	OIN EUR
	6	1:25 - 2:10 45 min	SOCIAL STUDIES 45 min Synchronous COUNSELOR (Tues) / LIBRARY(Wed)	Super IN ELEMENTE
	7	2:20 - 3:15 55 min	ASYCHRONOUS TIME	Stars

Clever Sign-In

All school resources will be found in this location. It is a portal to sign in to all applications.

- 1. Go to www.bisd.us
- 2. Find the Quicklinks Tab on the right hand side.
- 3. Select "Clever"
- 4. Click on "Login to Clever"
 - a. If available, you can select the "Clever Badge Login"
- 5. Username: Student ID number
 - Password: Student ID Number

Connecting to Clever English: https://youtu.be/WIWg6uMXyV4
Connecting to Clever Spanish: https://youtu.be/a8bML2luy0U



Accessing Seesaw

- On the web:
 - Once logged into Clever, find the Seesaw App and select it.
- Through App
 - Seesaw Class
 - For Students
 - Sign in by scanning Clever Badge or by entering the Clever username and password
 - Seesaw Parent and Family
 - Parents will receive an invite from teacher

Seesaw for BISD Families English: https://youtu.be/SSfi5oFSw88
SeeSaw for BISD Families Spanish: https://youtu.be/PRjngX0QUA0



Google Classroom

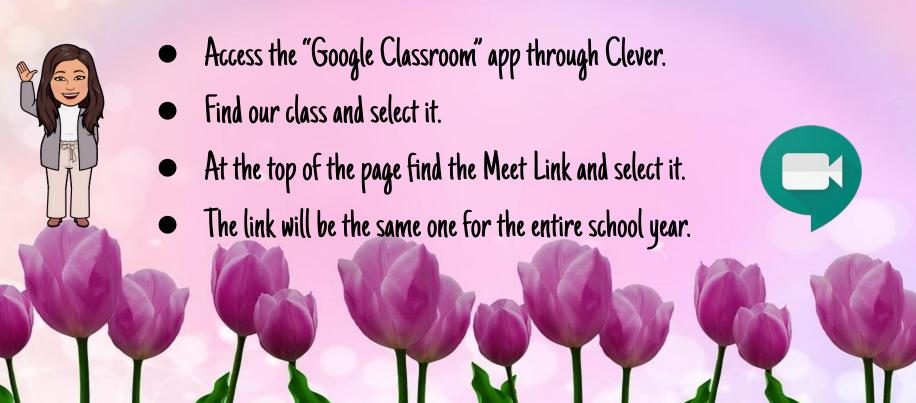
- On the Web:
 - Once logged into Clever, find the
 Google Classroom App and select it.
- Through the App
 - "Google Classroom"
 - Click on Meet Link and it will connect you to our Synchronous (Live) Class



Google Classroom for BISD Families English: https://woutube/CDV/EnA_Cb4
Google Classroom for BISD Families Spanish: https://www.be/dsoMi2FibBM







Schoology

This new classroom and learning management system will SOON be available.

It will allow parents to do the following:

- a. Student progress monitoring
- b. Gradebook
- c. Attendance
- d. Communicate with teacher





When it becomes available we will let you know!

Virtual Classroom Expectations

REST UP





Eat breakfast before coming to class. No drinks or food around the computer.



Find a comfy spot, get dressed, and sit up tall.



Make sure your sound is on so you can hear the teacher.



If you are not speaking, please put you device on mute.



nave your supplies, homework and passwords handy.



Double check
your work
before turning it
in and turn it in
on tille.



Participate in activities when you are asked to participate.



Charge your device each night or make sure you have a plug nearby.

BISD Student Meals Curbside





- Student Meals Curbside available between the hours of 10:00am to 1:00p.m.
- Please display the BAR CODED ID LETTER that was mailed to you on your windshield.
- Meals will be served by our Bus Area on Stanford Ave and Woodruff Avenue by our Pre-K classrooms.
- Please form a line on Woodruff Avenue that leads to our Bus Area.



