



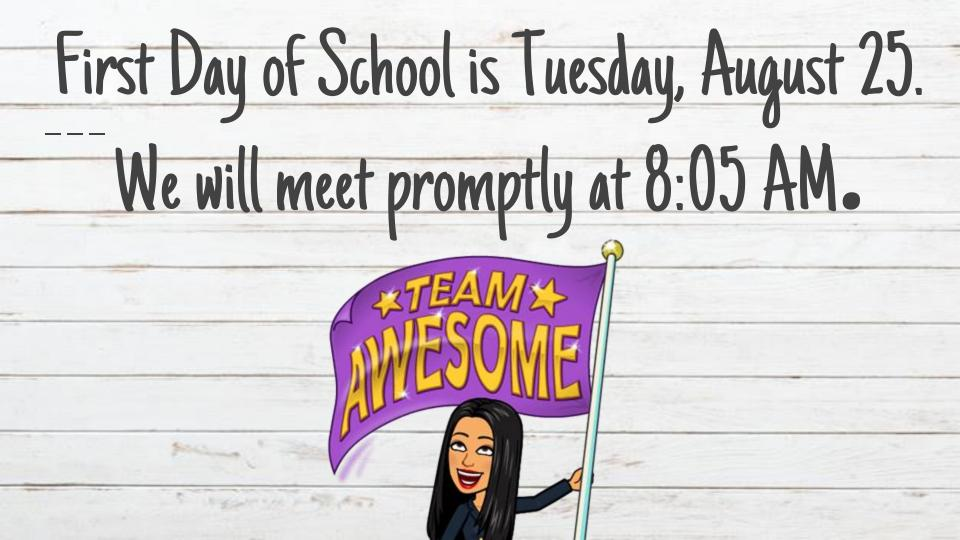
Meet Mrs. L. Marshall

- I graduated from UTB/TSC and UTB.
- I have a very 2 beautiful grandchildren
- I love to spend time with my family.
- I love watching romantic and funny movies.
- I love shopping!
- I love exercising!
- I love to dance!
- I love to teach!
- I love to travel !



I Love my grandchildren





Student Schedule



	Period 1	8:05 – 8:50 45 min	Literacy
			30 min Synchronous 15 min Asynchronous
	Period 2	9:00 – 9:45 45 min	Math 30 min Synchronous 15 min Asynchronous
_	Period 3	9:55-10:30 35 min	Science 25 min Synchronous 10 min Asynchronous
	Period 4	10:30-11:00 30 min	PE 4 Days Per Week 30 min. Synchronous
	Period 5	11:10-11:35 25 min	Social Studies 20 min Synchronous 5 min Asynchronous
	11:35 - 12:30 55 minutes		Student Lunch
	Period 5	12:30 – 2:30 120 min	Small Group Activities
11	Period 6	2:40-3:15 35 min	Asynchronous Time

Clever Sign-In

All school resources will be found in this location. It is a portal to sign in to all applications.

- I. Go to <u>www.bisd.us</u>
- 2. Find the Quicklinks Tab on the right hand side.
- 3. Select "Clever".
- 4. Click on "Login to Clever"
 - a. If available, you can select the "Clever Badge Login"
- 5. Username: Student ID number Password: Student ID Number

Connecting to Clever English: <u>https://youtu.be/WIWg6uMXyV4</u> Connecting to Clever Spanish: <u>https://youtu.be/a8bML2luyOU</u>



Once you have logged in to Clever, find the Google Classroom app and select it.
 Through an App

 "Google Classroom"
 Login by 8:05 am on 8/25/2020



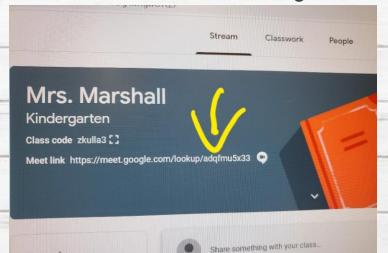
Google Classroom for BISD Families English: <u>https://youtu.be/ODV7EqA_Cb4</u> Google Classroom for BISD Families Spanish: <u>https://youtu.be/JsoMj2FHbBM</u>

and the second of the second second

Google Meets for Synchronous Learning

Upcoming

- Access the "Google Classroom" app through Clever.
- Find our class and select it. (Mrs. Marshall)
- At the top of the page find the Meet Link and select it.
- The link will be the same one for the entire school year.



Accessing Seesaw

On the web

 $\overline{\circ}$ Once you have logged in to Clever, find the Seesaw app and select it.

- Through an App
 - Seesaw Class
 - For Students
 - Sign in by scanning Clever Badge or by entering the Clever username and password
 - Seesaw Parent and Family
 - Parents will receive an invite from teacher

Seesaw for BISD Families English: <u>https://youtu.be/SSfi5oFSw88</u> SeeSaw for BISD Families Spanish: <u>https://youtu.be/PRjngX0QUA0</u>

Seesaw

Schoology

schoology

- This new classroom and learning management system will SOON be available.
- It will allow parents to do the following:
 - Student progress monitoring
 - 0 Gradebook
 - Attendance
 - Communicate with teacher
- When it becomes available we will let you know!

Virtual Classroom Expectations

Get a good night's sleep so you are focused in the morning!



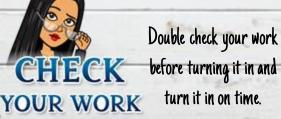
Eat breakfast before coming to class. No drinks or food around the computer.



Find a comfy spot, get dressed, and sit up tall.



Make sure your sound is on so you can hear the teacher.



MUTE YOUR MICROPHONE

If you are not speaking, please put your device on mute.



Participate in activities when you are asked to participate.





Have your supplies, homework and passwords handy.

Charge your device each night or make sure you have a plug nearby.

SEE YOU IN See you soon ! Can't wait to meet you :) Ya los quiero conocer :) Los esperamos pronto ! A gamen y but that



5 again 1 5 States